

WORKING PAPER

20-16 How the United States marched the semiconductor industry into its trade war with China

Chad P. Bown December 2020

ABSTRACT

The US-China trade war forced a reluctant semiconductor industry into someone else's fight, a very different position from its leading role in the 1980s trade conflict with Japan. This paper describes how the political economy of the global semiconductor industry has evolved since the 1980s. That includes both a shift in the business model behind how semiconductors go from conception to a finished product as well as the geographic reorientation toward Asia of demand and manufactured supply. It uses that lens to explain how, during the modern conflict with China, US policymakers turned to a legally complex set of export restrictions targeting the semiconductor supply chain in the attempt to safeguard critical infrastructure in the telecommunications sector. The potentially far-reaching tactics included weaponization of exports by relatively small but highly specialized American software service and equipment providers in order to constrain Huawei, a *Fortune* Global 500 company. It describes potential costs of such policies, some of their unintended consequences, and whether policymakers might push them further in the attempt to constrain other Chinese firms.

the Reginald Jones Senior Fellow at the Peterson Institute for International Economics.

Chad P. Bown is

JEL: F13

Keywords: Export restrictions, supply chains, national security, semiconductors, Huawei, US-China trade relations

Note: A revised version of this paper will be published in the *East Asian Economic Review*. It stems from a keynote given at the Organisation for Economic Co-operation and Development's *Global Forum on Productivity 2020*. I am grateful to conference participants for their comments. I also thank Martin Chorzempa, Alan Deardorff, Doug Irwin, Dan Kim, Nick Lardy, Robert Lawrence, Mary Lovely, Soumaya Keynes, Jeff Schott, Cindy Whang and Kevin Wolf for helpful conversations and suggestions; Hexuan Li for outstanding data assistance; and Melina Kolb, William Melancon, and Oliver Ward for assistance with the graphics. All remaining errors are my own. This working paper was originally published on December 17 and has been revised slightly to reflect the US government announcement of December 18 that it was placing SMIC on the Entity List.

The US-China trade war thrust the semiconductor industry back into the geopolitical spotlight. A reluctant participant this time around, US companies were no longer the provocateurs leading the charge into a foreign trade conflict, as they had with Japan in the 1980s. In the intervening decades, demand for semiconductors shifted to Asia, the business model of how to make semiconductors fragmented, and US companies came to rely heavily on global markets. This time around, US policymakers interjected the industry in a trade fight against its wishes.

Two separate US policy actions highlight key differences between the 1980s and the current period. In July 2018, the United States imposed 25 percent tariffs on semiconductors imported from China. A core issue involved allegations that unfair trade practices by China hurt a variety of US-headquartered companies, including in the semiconductor industry. Tit-for-tat government actions resulted in new tariffs covering over \$450 billion, or more than half, of bilateral trade between the two countries by the end of 2019. Although semiconductors were one of the first Chinese products the US government targeted with tariffs, integrated circuits and the equipment required to manufacture semiconductors were conspicuously absent from China's extensive retaliation list. Through 2020 and despite the trade war, China continued to increase its imports of these products from the United States.

The second, and arguably more economically disruptive, line of conflict for the industry began in 2019, with a series of US export controls targeting the global semiconductor supply chain. Initially, US policy was motivated by national security concerns. Limiting US semiconductor sales was aimed at keeping Huawei—a Chinese national champion and *Fortune* Global 500 company, whose 5G equipment the US government viewed as threatening critical network infrastructure—from accessing inputs it needed to manufacture base stations. The initial US export controls didn't work: Huawei purchased semiconductors from companies in Taiwan and South Korea instead. The United States responded with new export controls that threatened to cut off the niche equipment and software provided by smaller American firms to those foreign companies if those companies also did not stop selling to Huawei.

Although sympathetic to the underlying concerns with China, the US industry came out against both US policy actions. This position was much different from its stance in the early 1980s conflict with Japan, when US companies pushed for a highly interventionist trade policy. In that era, the industry wanted additional tariffs on Japanese imports, restraints on Japanese exports, and an agreement by the Japanese government to facilitate US semiconductor companies' efforts to reach market share targets in Japan. The industry's demands culminated in the Semiconductor Trade Agreement of 1986, an agreement that the US government went on to enforce with 100 percent tariffs.

The period following the 1986 agreement led to industry change. When prices for semiconductors went up following the restrictions on Japan's foreign sales, firms in South Korea and Taiwan took advantage of new market access opportunities. Over the next 15 years, as these companies expanded, they, too, often found themselves part of trade conflicts driven by the US industry. Yet trade tensions were managed, including through use of World Trade Organization (WTO) dispute settlement. By 2019, semiconductors made up nearly one third of Taiwan's total goods exports and almost a fifth of South Korea's. For the US

Two separate US policy actions highlight key differences between the 1980s and the current period. industry, foreign consumers also became increasingly important. More than a third of US industry revenue came from sales to companies in China, and more than a fifth came from semiconductor sales to Chinese device makers alone.¹

The modern US-China conflict has highlighted how the definition of an "American" semiconductor came to mean something fundamentally different in the decades since the 1980s. The global reduction of trade barriers and transport costs, the integration of China into the global economy, and the reorganization of the types of firms that make the chips, resulted in many American semiconductors being manufactured in third countries. Under a new business model, manufacturing was often handled under contract and at arm's length rather than through foreign direct investment (FDI). Economically, what mattered was who held the intellectual property rights to a product, not where or even who ended up physically manufacturing it.

These developments created legal challenges for US policymakers intent on exploiting leverage over foreign firms during the US-China trade and technology conflict. As 1980s-style tariffs had become mostly ineffective, they moved to exert US-domiciled companies' potential market power on the supply side. Only after they had made the controversial decision to weaponize the semiconductor industry's supply lines in an attempt to protect the critical infrastructure of 5G networks did they grasp its limitations.

Implementing that strategy would turn out to be legally complex and accompanied by considerable unintended consequences. Initial US export controls on semiconductors misfired because of their limited reach—and potentially sizable costs to US firms. Even to increase the chances of achieving the national security objective, US policymakers were forced to follow up with additional rounds of export controls on US-provided *inputs* to semiconductor manufactures elsewhere, including in Taiwan and South Korea. They threatened to restrain exports of American intellectual property, software, and the niche but leading-edge capital equipment required by any firm seeking to manufacture semiconductors at the technological frontier, if that firm wanted to sell to Huawei. They then reportedly considered imposing similar limits of exports to major Chinese semiconductor manufacturing companies for other reasons, even for companies not selling to Huawei.

The semiconductor industry has become a case study for the changing political economy of trade policy in light of global value chains. This paper presents key industry details in order to showcase how and why governments turned to different policy instruments, even if only to achieve noneconomic objectives. Making sense of the modern conflict requires explaining the industry's starting point and the US-Japan trade conflict of the 1980s, as well as how the sector and policy evolved over the intervening period. Given that policy actions in the modern US-China conflict appear far from over, it is too early to draw a full set of lessons from this episode. Instead, the last section offers some tentative implications as well as additional questions for investigation.

The modern US-China conflict has highlighted how the definition of an "American" semiconductor came to mean something fundamentally different in the decades since the 1980s.

¹ See Keller, Goodrich, and Su (2020) and Varas and Varadarajan (2020, p. 13).

WP 20-16 | DECEMBER 2020

THE EVOLUTION AND POLITICAL ECONOMY OF THE SEMICONDUCTOR INDUSTRY

Semiconductors are the tiny chips that drive smartphones, computers, automobiles, data centers, telecommunications hardware, weapons systems, and more. The industry is characterized by two sets of fixed costs. The first is research and development (R&D), including product and process innovation—coming up with new products as well as learning by doing to produce existing products more efficiently. The second is capital equipment. Semiconductor manufacturing involves building plants—known as *fabs* or *foundries*—that can cost more than \$10 billion, require hyper-clean facilities, and need to be outfitted with specialized equipment. As a share of total revenue, R&D expenditure for the US semiconductor industry is the second highest of any industry (only pharmaceuticals is more R&D intensive), and capital expenditure is second highest (after alternative energy). Each type of fixed cost typically exceeds 10 percent of annual industry sales (SIA 2020a).

The modern industry's headline products are integrated circuits, which made up more than 80 percent of all semiconductor sales in 2019 (SIA 2016, 2020b). Logic and memory chips, each accounting for about a quarter of global semiconductor revenues, were the top two categories of integrated circuits. Logic chips are at the leading edge, with applications in artificial intelligence and graphics. They include the microprocessors and central processing units found in smartphones and computers. Memory chips are critical for the storage of information. In terms of end uses, communications equipment, computers, and other electronics accounted for 75 percent of semiconductor consumption in 2019 (SIA (2020b). The other 25 percent was used in automotive and industrial applications or by governments.

The most extensively researched segment of the semiconductor industry is memory, particularly dynamic random access memory (DRAM). In their seminal study, Irwin and Klenow (1994) examined 7 generations of DRAMS, manufactured by 32 firms located in the United States, Japan, Europe, and South Korea over 1974–92.³ They found an average learning rate of roughly 20 percent—that is, per unit production costs fell 20 percent every time cumulative output doubled. Even in that era—which featured FDI, although supply chains were less fragmented and globalized than in 2020—they found evidence that some learning that took place outside of the firm crossed borders and was acquired by firms in other countries.

Semiconductors are the tiny chips that drive smartphones, computers, automobiles, data centers, telecommunications hardware, weapons systems, and more.

Other types of semiconductors include discrete semiconductors (used to control electric current) and optoelectronics and sensors (used to sense light in cameras or traffic lights). In 2019, semiconductor sales were dominated by integrated circuits (81 percent), followed by optoelectronics and sensors (13 percent) and discrete semiconductors (6 percent), according to World Semiconductor Trade Statistics (2020).

For other approaches to studying learning by doing and memory chips during this period, see Baldwin and Krugman (1987), Dick (1991), and Gruber (1996).

Semiconductor's American Beginnings

The transistor was invented at Bell Labs in 1947; its inventors won the Nobel Prize in 1956.⁴ In the 1950s, researchers at Fairchild Semiconductor and Texas Instruments invented ways of putting multiple transistors on a single flat piece of material, thereby creating the integrated circuit.

The US industry grew rapidly in the 1960s, with initial demand driven by the US military and space programs. The sector was concentrated primarily in California (Silicon Valley), Arizona, Texas, and New York.

By the 1980s, two business models dominated US production. The first was "captive" production, in which IBM, Hewlett-Packard, and AT&T made semiconductors for their own uses—for computing hardware or telecommunications equipment that they sold to end consumers, for example. The second was integrated device manufactures (IDMs), including smaller companies like Intel, Micron, and AMD (Advanced Micro Devices), which produced semiconductors for sale at arm's length to consumer electronics and computer companies. Hybrids included Motorola and Texas Instruments, which made semiconductors both for their own downstream products (such as phones and calculators) and to sell to others.

The first FDI in semiconductors took place in 1961, when Fairchild Semiconductor outsourced to Hong Kong the process of taking a manufactured silicon wafer and then assembling and packaging it into the semiconductor chips to be sent to end-user firms. This relatively labor-intensive part of the supply chain led to considerable outbound foreign investment by US firms in the 1960s and early 1970s, as companies moved assembly to countries in Asia with an abundance of lower-cost labor.⁶

Competition from Japan

Japanese companies began to enter the US market through trade in the 1970s. US semiconductor imports from Japan nearly doubled every year from 1981 through 1984, partially retrenching only during an industry downturn in 1985 (figure 1).

Irwin (1996) points to a number of factors behind the rise of Japanese semiconductors. First, Japan's burgeoning consumer electronics industry was an important source of local demand. In the United States, roughly half of US shipments of semiconductors went to the military in the early 1960s; that share declined to a mere 10 percent by 1981. The fastest-growing source of semiconductor demand was not only located outside the United States; major Japanese electronics firms—such as NEC, Toshiba, Hitachi, Sony, and Sanyo—were structured like the "captive" US semiconductor companies. According to Okimoto (1987), 50 percent of Japan's total semiconductor consumption came from 10

Japanese companies began to enter the US market through trade in the 1970s.

⁴ Irwin (1996) provides a seminal discussion of the political economy of the US industry, its origins and developments through the early 1990s, and the trade conflict with Japan in the 1980s. See also Tyson (1992) and Flamm (1993). Brown and Linden (2009), SIA (2016), OECD (2019), and Ezell (2020) discuss the subsequent evolution of the industry.

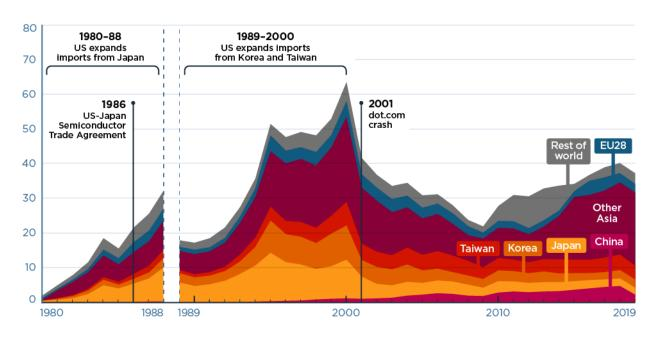
⁵ At the time, IDMs selling at arm's length were often referred to as "merchant" firms (Irwin 1996).

⁶ For a discussion, see Yoffie (1993).

Figure 1

Evolution of America's semiconductor imports

US imports of semiconductors by source, 1980-2019, billions USD (2019 dollars)





Note: Data before and after 1988 are not directly comparable. Import statistics for 1980-88 are based on the Tariff Schedule of the United States Annotated (TSUSA) system and 1989-2019 are based on the Harmonized Tariff Schedule (HTS) system. Import values converted to constant (2019) USD using the Bureau of Labor Statistics import price deflator.

Source: Constructed by the author with US import data from Census.

Japanese firms, which also accounted for 80 percent of Japan's semiconductor production. American IDMs found it difficult to break into the Japanese market to sell them chips. Furthermore, American captive (and hybrid) firms faced new competition in downstream product lines from Japanese imports of consumer electronics, crimping local demand for their semiconductors. For example, at the request of Motorola, in the early 1980s the US government even imposed tariffs on imports from Japan of pagers and cellular phones, after finding that their low prices were hurting the US industry.

Differences in investment also played an important role. Japanese firms outspent their American competitors in order to scale up production capacity, partly because Japanese companies were often bigger and affiliated with a large bank as part of a *keiretsu* (a set of companies with interlocking business relationships and shareholdings). In a highly cyclical industry, smaller American IDMs lacked the easy access to credit needed to slog through industry downturns.

The Japanese government was also earlier than the United States to pool basic R&D across firms in order to potentially limit redundant spending. Japan's Ministry of International Trade and Industry (MITI) sponsored its Very Large

Scale Integration (VLSI) program from 1976 to 1979. It took until 1987 for the US semiconductor industry to develop its own R&D consortium, called SEMATECH (Semiconductor Manufacturing Technology).

Two other important macroeconomic forces challenged the US industry in the early 1980s. The first was the relatively high cost of capital that emerged when the Federal Reserve raised interest rates in the face of double-digit inflation. The second was the resulting appreciation of the US dollar, which made imports from Japan cheaper and potential US export sales to customers abroad more expensive.

The US-Japan Semiconductor Trade Conflict of the 1980s

The 1980s began a period in which semiconductors were central to major trade conflicts. In contrast to today, the US industry was the instigator of the fight. The sector began to organize itself politically when Intel and four other IDMs formed the Semiconductor Industry Association (SIA), in 1977.⁷ Table 1 provides a timeline of key policy events starting then.

In 1981–82, the semiconductor industry fell into a cyclical downturn in the midst of a US recession. Japanese firms enjoyed major gains, especially in the DRAM market. The SIA pressed the US government for action, blaming Japanese nontariff barriers and subsidies. The response was a US–Japan High Technology Working Group, which negotiated over 1982 and 1983 for greater US participation in the Japanese market. The limited policy change to emerge from the negotiations was that each country agreed to reduce its Most Favored Nation (MFN) tariffs on semiconductors.⁸ As industry conditions improved, US concerns with Japan temporarily went away.

The industry began to suffer again in 1985, however, and the SIA became more aggressive in demanding government action. With the continued appreciation of the dollar and a growing trade deficit, the Reagan administration became more hospitable to the industry's demands, seeing semiconductors as one more in a long series of trade concerns with Japan. In June 1985, the SIA officially filed a petition under Section 301 of the Trade Act of 1974, voicing three issues. The main complaint was that the US industry lacked access to Japanese firms using semiconductors. Despite Japan's removal of quotas beginning in 1975 and its later reduction of its tariffs, the US industry remained stuck at little more than 10 percent of the Japanese market. The other two complaints involved Japanese government policies that encouraged dumping by Japanese firms in the United States and in third markets.

The 1980s began a period in which semiconductors were central to major trade conflicts.

In 1982, SIA membership was expanded to include captive firms like IBM, Hewlett-Packard, Digital Equipment Corporation (DEC), and AT&T (Irwin 1996). Battles and cleavages would emerge periodically within the SIA, often between IDMs and captive firms. Sometimes subgroups of US firms pushed for policy actions that others opposed.

As the world's two largest suppliers, the United States and Japan expected to be the primary beneficiaries, although there was some concern that European and South Korean firms would benefit without reducing their tariffs. At the time, their tariffs remained higher, at 17 percent and 30 percent, respectively.

⁹ Other US sectors facing increased import competition from Japan in the 1970s and early 1980s included automobiles, motorcycles, steel, clothing, and footwear (Bergsten and Noland 1993).

Table 1
Key policy developments in the semiconductor industry, 1977–2006

Year	Development			
1977	Semiconductor Industry Association formed in United States.			
1982-83	US-Japan High Technology Working Group agrees that each country will reduce its semiconductor tariffs on Most Favored Nation basis.			
1985	United States initiates Section 301 investigation into Japan's semiconductor industry.			
1985	United States initiates three antidumping investigations against imports of Japanese semiconductors.			
1986	United States and Japan sign the Semiconductor Trade Agreement, under which Japan expands imports of US semiconductors and imposes export restraints on semiconductors sent to the United States and third markets and United States drops antidumping cases.			
1986	European Economic Community (EEC) brings a General Agreement on Tariffs and Trade (GATT) dispute against Japan for the US-Japan Semiconductor Trade Agreement			
1987	United States retaliates with prohibitive tariffs on \$300 million of Japanese imports for not complying with the 1986 Agreement. Tariffs on \$135 million were removed by the end of 1987; tariffs on \$165 million remained in effect until 1991.			
1987	EEC launches antidumping investigation into Japanese erasable programmable read-only memory; Japan agrees to price undertakings.			
1987	EEC launches antidumping investigation into Japanese DRAMs that results in duties.			
1987	SEMATECH R&D consortium formed in United States.			
1991	United States and Japan renegotiate 1986 agreement.			
1991	EEC launches antidumping investigation into South Korean DRAMs at request of Motorola (UK) and Siemens (Germany) that results in duties.			
1992	United States launches antidumping investigation into South Korean DRAMs at request of Micron that results in duties.			
1997	United States launches antidumping investigations into Static RAMs from Taiwan (duties) and South Korea (no duties) at request of Micron. Duties on Taiwan include a Texas Instruments joint venture with Acer.			
1997	Information Technology Agreement (ITA) enters into force.			
1997	South Korea files WTO dispute against United States for 1992 duties on DRAMS. Dispute resolved when US removes duties in 2000.			
1998	United States launches antidumping investigation into DRAMS from Taiwan at request of Micron. No duties result because no evidence of injury found.			
2001-03	China and Taiwan accede to the World Trade Organization, join the Information Technology Agreement (ITA).			
2002	United States launches countervailing duty investigation into DRAMS from South Korea at request of Micron that results in duties.			
2002	European Union launches countervailing duty investigation into DRAMS from South Korea at request of Micron Europe (United Kingdom) and Infineon (Germany) that results in duties.			
2002-05	US Department of Justice launches investigation that DRAM price-fixing that hurt Dell, Compaq, Hewlett-Packard, Apple, IBM, and Gateway. In 2003, Micron executive pleads guilty to obstruction of justice violation Infineon (2004, \$160 million); Hynix (2004, \$185 million); and Samsung (2005, \$300 million) also plead guilt and pay fines.			
2003	South Korea files separate WTO dispute against 2002 US and EU duties on DRAMS. Dispute resolved in 2008, when United States and European Union remove duties.			

Table 1 (continued)

Key policy developments in the semiconductor industry, 1977–2006

Year	Development			
2003	TSMC (Taiwan) files lawsuit against SMIC (China) in US courts alleging stolen trade secrets and infringed patents. After originally settling, TSMC refiles in 2005, winning a verdict in 2009 and receiving a \$175 million penalty and 10% stake in SMIC.			
2004-05	United States files first ever WTO dispute against China, involving discriminatory value-added tax (VAT) refunds for semiconductors. Dispute resolved in 2005, when China removes the measures.			
2004	Japan launches countervailing duty investigation into DRAMS from South Korea at request of Micron (Japan and Elpida Memory that results in duties in 2006.			
2006	South Korea files WTO dispute against Japan's 2006 duties on DRAMS. Dispute resolved in 2009, when Japan removes duties.			

Not everyone in the United States tied to the semiconductor supply chain was in favor of the Section 301 petition. US companies making the capital equipment to outfit semiconductor manufacturing facilities, for example, came out against. One official stated, "I can tell you that American semiconductor production equipment firms are being kept alive today only from Japanese orders. We have 'zero' orders from US semiconductor manufacturers. If it weren't for the Japanese manufacturing expansion, many US equipment firms would be out of business."¹⁰

Following the filing of the Section 301 petition, three related antidumping petitions over memory chips emerged against Japanese firms. Micron filed the first against one type of DRAM. Intel, AMD, and the National Semiconductor Corporation filed the second against another type of memory chip. Then, in an uncommon maneuver under this law, the Reagan administration initiated a third antidumping investigation into imports of more advanced varieties of DRAM. In each case, the Department of Commerce subsequently found evidence of dumping, and the International Trade Commission found evidence of injury. This combination meant the United States would impose duties unless the Reagan administration and Japanese governments negotiated a deal.

In July 1986, the governments of the United States and Japan came up with a Semiconductor Trade Agreement that at least tangentially addressed all three US concerns. To head off US antidumping duties, the Japanese firms agreed to a suspension agreement—US trade law language for a voluntary export restraint—limiting their sales to the US market, and the Japanese government promised to address its firms' dumping in third markets. On the third issue, the two sides agreed to a secret side letter—albeit with vaguely worded language—in which the Japanese government acknowledged the US semiconductor industry expected its sales would reach 20 percent of the Japanese market within five years.¹¹

Despite the deal, concerns quickly arose. Without a way to facilitate the cartel-like arrangement, Japanese companies were slow to voluntarily cut back on selling into third markets, and Japanese consuming firms were slow to buy American semiconductors. Frustrated by the lack of progress, in April 1987 the Reagan administration imposed 100 percent tariffs on \$300 million of imports

¹⁰ *Electronic News*, June 24, 1985, cited in Irwin (1996, 43, footnote 42).

¹¹ See the discussion in Irwin (1996).

from Japan, including imports of major semiconductor consuming industries such as computers and televisions.¹² Of the retaliation, \$135 million was for third-country dumping and \$165 million for lack of market access. Over the rest of 1987, the Japanese government convinced its firms to cut back on output, the third-country dumping let up, and the US phased out some of the tariffs by November. The tariffs on \$165 million of imports remained in place until 1991, however, when Japan finally neared the 20 percent target, and the agreement was renegotiated and revised.

From the beginning, the European Economic Community (EEC) was concerned with the discriminatory nature of the agreement in Japan, as well as its potential impact on third markets. In 1986, the EEC filed a formal General Agreement on Trade and Tariffs (GATT) dispute against Japan complaining that the (20 percent) market access target for US firms in Japan implicitly discriminated against European exporters. The EEC also began two antidumping investigations of semiconductors from Japan, worried that its agreement to limit third-market dumping could lead to price increases that hurt European semiconductor-consuming firms. In one, the Europeans negotiated their own agreement whereby Japanese companies would raise prices. In the other, the EEC imposed duties on DRAMS. If DRAM prices were to increase in the European market, the quota rents would be shifted to European tariff collectors and away from the profits of Japanese firms.

THE ENTRANCE OF SOUTH KOREA AND TAIWAN AND THE EMERGENCE OF MORE TARIFFS

A number of knock-on effects emerged as the US-Japan agreement increasingly began to bind after the US tariff retaliation in 1987. Higher prices hurt US consuming firms, such as the computer industry. Some Japanese semiconductor manufacturers used the profits from the cartel-like arrangement to fund R&D and capital expenditures needed for the next generation of semiconductors, improving their own competitiveness. With Japanese supply constrained and the US industry (aside from Micron and Texas Instruments) having largely exited the DRAM market, there was a shortage of memory chips. This opportunity arguably accelerated the development and entry of other semiconductor companies, first in South Korea and later in Taiwan.

South Korea's market entry was led by Samsung and later Hyundai Electronics and Goldstar.¹³ The semiconductor supply chain first arrived in South Korea in the 1960s, through FDI by US firms. Initially, the Korean firms handled only assembly, testing, and packaging. In 1983, Samsung, already a successful consumer electronics firm, decided to enter into DRAM production by licensing technology from Micron. When DRAM prices increased in the aftermath of the US-Japan agreement, and US imports from Japan were constrained, South Korea

A number of knock-on effects emerged as the US-Japan agreement increasingly began to bind after the US tariff retaliation in 1987.

¹² In 1986, US total goods imports from Japan were \$81.9 billion. The tariffs thus targeted less than 0.4 percent of US goods imports from Japan.

¹³ Kim (1998) discusses the evolution of the South Korean semiconductor industry through the mid-1990s.

expanded its share of the US import market from roughly 8 percent in 1988 to 15 percent in 1989 (see again figure 1).¹⁴ Its export growth would continue, peaking at 16–18 percent of the US import market in 1995–2000.

The new entrants from South Korea soon found themselves part of trade conflicts in US as well as third-country markets. In 1992, Micron—which had licensed DRAM technology to Samsung less than a decade earlier—filed an antidumping petition against Samsung, as well as against Hyundai and Goldstar. The US government imposed antidumping duties against Korean DRAM chips in 1992. (In 1997, the Korean government had to file a WTO dispute to prod for their removal.) In the early 1990s, at the request of Motorola's UK subsidiary as well as the German firm Siemens, the EEC began its own antidumping investigation into DRAMS from South Korea. Under the threat of tariffs, Samsung, Hyundai, and Goldstar agreed to raise prices. That arrangement remained in place until 1997.

Shortly after South Korean companies made inroads, Taiwan's industry followed suit. Taiwan first entered the semiconductor supply chain in the 1960s, when foreign firms such as General Instrument, Philips, and Texas Instruments set up assembly and packaging plants on the island. The Taiwanese government helped support the industry by establishing an export-processing zone and investing in technical universities and research consortia, as well as in Taiwan's first foundries, including the United Microelectronic Corporation (UMC), which was spun out of the state-owned Industrial Technology Research Institute (ITRI) in 1980.

Another critical development involved the Taiwanese government's decision in 1987 to provide \$100 million to help develop the Taiwan Semiconductor Manufacturing Company (TSMC). The idea—pushed by Morris Chang, who moved to Taiwan after a long career as an executive at Texas Instruments in the United States—was to combine forces with Philips and construct a foundry for hire that would manufacture chips under contract. The business model involved foundries working with smaller semiconductor design companies, which had enough funding to cover R&D, and thus intellectual property, but not enough to build a manufacturing facility. TSMC became an industry pioneer for the contract manufacturing model. As described below, it also played an important role in the US-China conflict.

Taiwan's semiconductor exports to the United States grew steadily over the 1990s, with a nearly fivefold increase between 1989 and 1997, by which point it attained 9 percent of the US import market (see again figure 1). In response to the new competition, in 1997, Micron filed a dumping case against imports of a memory product—Static RAM—from Taiwan. The US investigation found dumping and injury caused by Taiwanese firms like UMC as well as by a joint venture between Texas Instruments and the Taiwanese computer company Acer (Acer bought out Texas Instruments from the venture in 1998.) The United States imposed duties of more than 90 percent on Taiwanese semiconductors. They remained in place until 2002.¹⁶

Shortly after South Korean companies made inroads, Taiwan's industry followed suit.

¹⁴ The shift in the US tariff classification system from the Tariff Schedule of the United States Annotated (*TSUSA*) in 1988 to the Harmonized Trading System (HTS) in 1989, and the imperfect concordance between the two, makes it difficult to estimate the change in the level of US imports from South Korea over those two years.

¹⁵ See Whang (2012) and Chang and Tsai (2000).

¹⁶ Another investigation that Micron initiated against the three Korean firms in 1997 found no evidence of injury and so did not result in duties.

The dot.com crash of the broader US information technology (IT) industry led to another downturn in 2000. US semiconductor imports peaked that year (see again figure 1), before beginning a period of decline. By that point, consolidation had resulted in 80 percent of the DRAM segment of the global market being served by four companies: Micron, Infineon (a spinoff of Siemens), Samsung, and Hynix (a company created in 1999 by merging the semiconductor operations of Hyundai and LG, formerly Goldstar). With the industry recession, Hynix began to receive bailouts from its creditor banks, which, having been nationalized during the 1997 Asian financial crisis, were owned by the South Korean government. Government control over the Korean banks provided the link to subsidies that Micron and its foreign affiliates would legally rely on to motivate countervailing (anti-subsidy) duty investigations against the two Korean suppliers in the US, European, and Japanese markets beginning in 2002.17 Samsung and Hynix suddenly faced new duties in all three markets, and the Korean government was forced to file three separate WTO disputes to seek their removal. The US, EU, and Japanese countervailing duties remained in place until the late 2000s.

At this historical juncture, there were at least two competing implications of FDI. Philips' role in the creation of TSMC and Texas Instruments' joint venture with Acer are examples of FDI contributing to the global expansion of semiconductor manufacturing and cross-border supply chains. But other firms' FDI—such as Motorola's investments in the United Kingdom and Micron's investments in the United Kingdom and Japan—contributed to subsequent increases in protection. The FDI provided these US-domiciled companies with legal standing abroad, allowing them to join with other local firms to petition for higher tariffs under antidumping or countervailing duty laws. This protection resulted in at least temporary periods of lower trade in the memory segment of the industry.

US policy across government agencies was also inconsistent during this period. At about the time that the US government agreed, in Micron's antidumping and countervailing duty cases, that its competitors were pricing too low and that prices should rise, the Department of Justice was investigating the highly concentrated DRAM segment of the industry for alleged price fixing. Between April 1999 and June 2002, the US government became worried that DRAM manufacturers were colluding to raise prices in ways that hurt computer companies such as Dell, Compaq, Hewlett-Packard, Apple, IBM, and Gateway. In 2003, a Micron executive pled guilty to an obstruction of justice violation; he and others were sentenced to prison terms. Infineon, Hynix, and Samsung also ultimately agreed to guilty pleas and paid fines (US DOJ 2005).

The price-fixing charge would not be the last time that competition authorities intervened in the industry. But the mid-2000s marked the end of a 20-year period in which US-headquartered firms aggressively used unfair trade laws to slow import competition, including in foreign markets.

The dot.com crash of the broader US information technology (IT) industry led to another downturn in 2000.

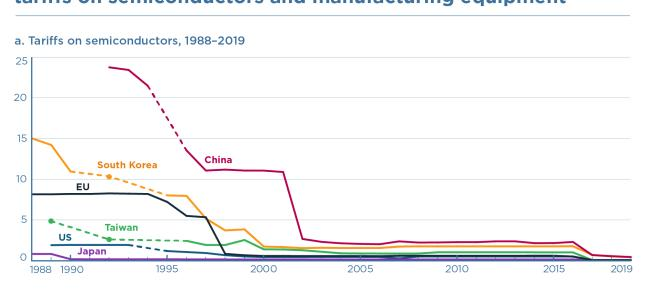
¹⁷ Bad blood arose as a potential merger between the two companies—negotiated since December 2001 and tentatively agreed to in April 2002—in which Micron would acquire Hynix semiconductor business was scuppered by a veto from the Hynix board in May (Manyin, Cooney, and Grimmett 2003).

¹⁸ Motorola (UK) had been part of one of the EEC's antidumping investigations of Japanese semiconductors in the 1980s as well.

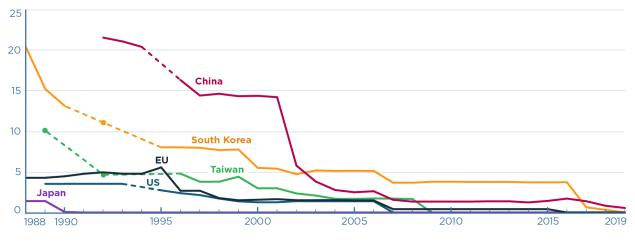
The Shift of Demand and Supply to Asia, the Entrance of China, and the Emergence of New Concerns

Despite the antidumping and countervailing duties, the global trend beginning in the late 1980s was to liberalize tariffs, both for semiconductors and for the capital equipment used to manufacture the chips (figure 2). The EEC, South Korea, and others cut tariffs as part of the Uruguay Round Agreement, which ushered in the WTO in 1995. The Information Technology Agreement (ITA)

The global trend since 1988 has been to reduce import tariffs on semiconductors and manufacturing equipment









Note: Tariff rates are simple averages for semiconductor products (HS 8541 and 8542) and semiconductor manufacturing equipment (HS 8486). Dashed lines indicate missing data.

Sources: Constructed by the author with applied MFN import tariff data from World Integrated Trade Solution and World Trade Organization.

of 1997 resulted in further tariff cuts for a number of products. Both China and Taiwan lowered their tariffs over the 1990s, and shortly after their WTO accessions, in 2001 and 2002, respectively, each joined the ITA.

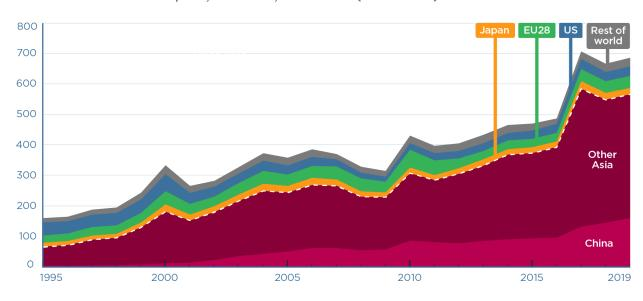
Another important policy development around this time was the entry into force of the Trade-Related Aspects of Intellectual Property (TRIPS) agreement. For the first time, an agreement provided a global minimum baseline level of protection for intellectual property rights holders that was enforceable through formal dispute settlement and even trade sanctions.

One reason why the US-Japan fights of the 1980s, as well as those that spilled over to the European and Japanese markets by the early 1990s and into the 2000s, petered out was that their import markets became relatively less important. The US share of world semiconductor imports dropped from 27 percent in 1995 to 5 percent in 2019. The European Union went from a 15 percent to a 6 percent share over this period. Japan's share fell from 8 percent to 3 percent, as import demand from other countries in Asia rose (figure 3).

By 2005, China had become the world's largest consumer of semiconductors; by 2012, it was purchasing more than half of world consumption of semiconductors (PwC 2017). Recent estimates suggest that 90 percent of

Import demand for semiconductors stagnated in the US, EU and Japan, but surged in China and the rest of Asia







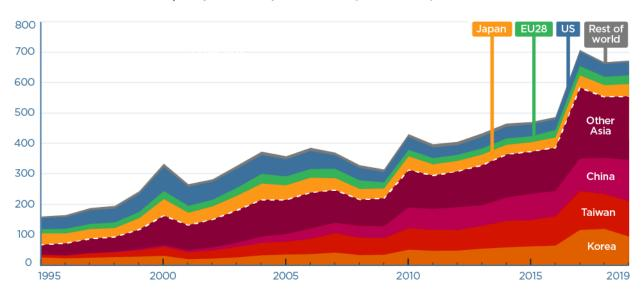
ote: Semiconductors defined as in Harmonized System codes 8541 and 8542. Import values converted to constant (2019) USD using the Bureau of Labor Statistics import price deflator.

Sources: Constructed by the author with data from BACI (2020) and UN Comtrade via WITS.

Figure 4

South Korea, Taiwan, and China have emerged as major exporters of semiconductors

Value of semiconductor exports, 1995-2019, billions USD (2019 dollars)





Semiconductors defined as in Harmonized System Codes 8541 and 8542. Export values converted to constant (2019) USD using the Bureau of Labor Statistics price deflator.

Sources: Constructed by the author with data from BACI (2020) and UN Comtrade via WITS.

all smartphones, 67 percent of all smart televisions, and 65 percent of all personal computers are made in China.¹⁹ China's share of total world imports of semiconductors grew from 1 percent to 23 percent between 1995 and 2019 (see figure 3).

Over time, China has also become an increasingly important supplier of semiconductors.²⁰ Like South Korea and Taiwan, China first entered the market through assembly and packaging, relying on its abundance of lower-skilled labor to turn wafers manufactured elsewhere into finished semiconductors.

China was also the recipient of substantial FDI. Foreign firms operating in China included TSMC in Nanjing, Intel in Dalian, SK Hynix in Wuxi, and Samsung in Xian.²¹ In 2000, the city of Shanghai helped finance the Semiconductor Manufacture International Corporation (SMIC), which would become a major foundry in the mold of TSMC. China became a substantial manufacturer (in addition to assembler) of semiconductors, with 20 percent of world semiconductor exports by 2019 (figure 4).

¹⁹ Bernstein Research, as quoted in Li Tao, "How China's 'Big Fund' Is Helping the Country Catch up in the Global Semiconductor Race," South China Morning Post, May 10, 2018.

²⁰ For discussions, see Fuller (2016) and VerWey (2019a).

See IC Insights, "China IC Production Forecast to Show a Strong 15% 2018-2023 CAGR. However, China's Indigenous IC production Is Still Likely to Fall Far Short of Government Targets," Research Bulletin, February 7, 2019.

What these data do not reveal, however, are key differences between the semiconductors that China imported and the semiconductors it exported. On the import side, device makers in China relied on leading-edge semiconductors as inputs into their assembly of smartphones, telecommunications equipment, and consumer electronics. On the export side, it produced lower-end semiconductors, manufacturing chips that remained at least a generation or two behind the global technology frontier.²²

Several policy concerns emerged not long after China began manufacturing semiconductors. SMIC quickly ran into problems with TSMC, which filed a lawsuit in US courts in 2003 alleging that the Chinese company had infringed on patents and stolen its trade secrets, including by hiring away engineers and other employees. The case was initially settled, but it reemerged when TSMC claimed that SMIC had violated the terms of the agreement. In 2009, TSMC won a verdict over SMIC in California courts that awarded it \$175 million and passive shares in 10 percent of the company.

Taiwan, an economic source for potential FDI, was wary from the start and imposed controls to limit direct investment by Taiwanese semiconductor firms in China.²³ One concern was national security. Another was economic security and the loss of some of its high-tech industry, including segments that had received considerable government support over the decades.

Another emerging fear involved China's industrial policy goals and the scale and type of subsidies its government provided to the semiconductor industry. The very first WTO dispute brought against China involved semiconductors. In 2004, the United States alleged that China was providing implicit subsidies to encourage domestic manufacturing by partially refunding its own, but not others', value-added tax (VAT) payments. In 2005, China agreed to get rid of the system.

More recent concerns have turned to whether China's long-term objective is industry self-sufficiency. Its 2014 National Integrated Circuit Plan, as well as the Made in China 2025 Plan released in 2015, make clear China's goal of substantially increasing the share of locally produced semiconductors in domestic consumption. Reducing reliance on foreign inputs also appears to be a critical element of the "dual-circulation" strategy at the heart of the five-year plan for 2021–25.²⁴ Given China's share of more than 50 percent (and growing) of world consumption of semiconductors, such a policy goal could mean big changes for other semiconductor-producing countries.

Globally, the semiconductor industry long benefited from government support, including in countries at earlier stages of industrial development. But this support generally took the form of subsidies for R&D, such as what Japan (VLSI), Taiwan (ITRI), South Korea (the Electronics and Telecommunications

Another emerging fear involved China's industrial policy goals and the scale and type of subsidies its government provided to the semiconductor industry.

²² For a discussion, see Varas et al. (2020).

²³ Whang (2012) describes Taiwan's policy of limiting outbound high-tech investment to \$50 million per transaction, as well as imposing export controls, with respect to China.

²⁴ Simon Rabinovitch, "China's 'Dual-Circulation' Strategy Means Relying Less on Foreigners," *The Economist*. November 7, 2020.

Research Institute) and the United States (SEMATECH) provided through precompetitive research institutes and consortia.²⁵

Concerns involved both the size and nature of the Chinese subsidies, which were not simply transparent payments from governments to firms. In its study of the semiconductor global value chain over 2014–18, OECD (2019) used firm-level analysis to examine the role of below-market financing, i.e., the failure of government-invested firms to generate returns for taxpayers comparable to the returns achieved by private firms. The study found that this particularly opaque form of subsidy was economically sizable and the preferred form of subsidy granted to major Chinese manufacturers such as SMIC and Tsinghua Group.

To what extent did China's subsidies pose economic problems for other countries? What were the economic channels through which such negative spillovers arose? These remained open questions. For economists, the evolution of the industry's structure resulted in an imperfect fit with off-the-shelf gametheoretic models of subsidies and strategic trade policy from which to draw clean insights.²⁶

Much has changed in the 40 years since the onset of the US-Japan trade conflict.

THE GLOBAL SEMICONDUCTOR INDUSTRY TODAY

Much has changed in the 40 years since the onset of the US-Japan trade conflict. In both 1980 and 2020, 6 of the top 10 firms were domiciled in the United States, but only 2—Intel and Texas Instruments—were in the top 10 both years (table 2). Japanese companies dominated the industry in 1990, but in 2020 none were in the top 10, having been replaced by entrants from South Korea, Taiwan, and China. US firms continued to lead industry sales in 2020, but less than 15 percent of the world's manufacturing capacity resided geographically in the United States.²⁷

Two main models formed the backbone of the modern global semiconductor industry (figure 5). The first involves the surviving IDMs. Intel, for example, continued to design and manufacture its own chips to sell to downstream using companies. Micron had grown from a much smaller firm to thrive in the everconsolidating memory segment. Other IDMs, including Samsung, maintained downstream consumer electronics as part of their business model, but they, too, sold chips to other using companies. The other dominant model of the 1980s—represented at the time by "captive" firms like IBM and AT&T that designed and manufactured semiconductors primarily for their own consumption—no longer led the way.

FDI is one reason why the semiconductors of US-domiciled companies were often never physically present in the United States. This development was not new: Already in the late 1980s and early 1990s, some of the European and

²⁵ SEMATECH was set up by 14 leading US firms, each of which was required to contribute 1 percent of its semiconductor sales revenue, and the US government, which contributed \$100 million in annual funding. Irwin and Klenow (1996) find that SEMATECH induced members to cut overall R&D spending by roughly \$300 million a year, which suggests that it may have helped reduce redundant R&D spending across firms and encourage sharing. For a broader assessment of Japan's R&D consortia over 1980-92, see Branstetter and Sakakibara (2002).

²⁶ On subsidies and strategic trade policy, the profit-shifting literature started with Brander and Spencer (1985); see also Ossa (2011). On broader challenges to assessing China's system of subsidies, see Bown and Hillman (2019).

²⁷ See Varas et al. (2020, exhibit 2).

Table 2			
Top 10 global semiconductor firms	by sales	revenue,	1980-2020

Ranking	1980	1990	2000	2010	2020*
1	Texas Instruments	NEC (Japan)	Intel	Intel	Intel
2	National Semiconductor	Toshiba (Japan)	Samsung (South Korea)	Samsung (South Korea)	Samsung (South Korea)
3	Motorola	Intel	NEC (Japan)	TSMC (Taiwan, foundry)	TSMC (Taiwan, foundry)
4	Philips (the Netherlands)	Hitachi (Japan)	Texas Instruments	Texas Instruments	SK Hynix (South Korea)
5	Intel	Motorola	Toshiba (Japan)	Toshiba (Japan)	Micron
6	NEC (Japan)	Texas Instruments	STMicro (Europe)	Renesas (Japan)	Broadcom (fabless)
7	Fairchild Semiconductor	Fujitsu (Japan)	Motorola	SK Hynix (South Korea)	Qualcomm (fabless)
8	Hitachi (Japan)	Mitsubishi (Japan)	Micron	STMicro (Europe)	Nvidia (fabless)
9	Toshiba (Japan)	National Semiconductor	Hyundai (South Korea)	Micron	Texas Instruments
10	Mostek	Philips (the Netherlands)	Hitachi (Japan)	Qualcomm (fabless)	HiSilicon (China, fabless)

^{*}First half of 2020.

Note: Shaded companies are domiciled in the United States. In 2001, SK Hynix completed its separation from Hyundai. In 2009, NEC and Renesas Technology merged, forming Renesas Electronics. In 2018, Broadcom redomiciled from Singapore to the United States.

Sources: Brown and Linden (2009, table 1.1); "Extreme Results in Top 25 2011 Semiconductor Sales Ranking, IC Insights Research Bulletin, April 4, 2012; "China-Based HiSilicon's Time in the Top-10 Ranking May be Short Lived," IC Insights Research Bulletin, August 11, 2020.

Japanese antidumping actions were partially triggered by local subsidiaries of US companies. In 2019, more than 55 percent of US-headquartered firms' wafer capacity was located outside the United States, mostly in Singapore, Taiwan, Europe, and Japan (SIA 2020b). (Conversely, some foreign IDMs, including Samsung, built fabs and continued to manufacture chips in the United States.)

The second way that US companies led global sales without physically manufacturing in the United States arose through the emergence of the fabless-foundry model (see figure 5). "Fabless" companies like Broadcom, Qualcomm, and Nvidia designed, marketed, and sold chips. But they did not own or operate plants that manufacture semiconductors; they contracted out production of wafers to foundries such as TSMC, SMIC, and GlobalFoundries. Even by the late 2000s, this model was sufficiently mature that the first fabless firms (Qualcomm) and foundries (such as TSMC) cracked the top 10 of global revenues. Although not on the manufacturing side, US firms were critical to this model: US-domiciled semiconductor design companies made up 65 percent of fabless global sales in 2019.²⁸

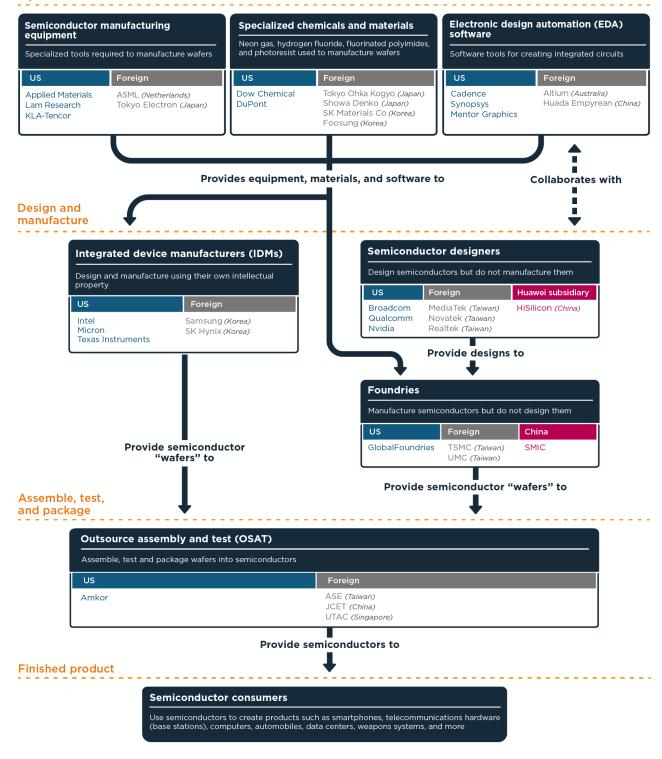
^{28 &}quot;US IC Companies Maintain Global Marketshare Lead," IC Insights Research Bulletin, March 19, 2020. IDMs have also turned to "pure-play" foundries (such as TSMC) for some of their production needs. In July 2020, Intel announced plans to have other firms manufacture some of its most advanced chips. See Asa Fitch, "Intel's Success Came With Making Its Own Chips. Until Now," Wall Street Journal, November 6, 2020.

Figure 5

Modern semiconductor manufacturing is a globally integrated, multi-stage process

The stages and examples of companies involved in the semiconductor design and manufacturing supply chain

Inputs



PIIE

Note: Examples of companies are illustrative.

Source: Constructed by the author

Four additional elements of the semiconductor supply chain became critical to modern policy developments. Each touches on both the IDM and fabless-foundry models. The first three involve inputs (see again figure 5).

Electronic design automation (EDA) is an essential class of software for the industry. US-based companies Synopsys, Cadence Design Systems, and Mentor Graphics sell or license software services as inputs to many US and foreign chipmakers. The three companies have been estimated to supply 85 percent of the global EDA market.²⁹

A second class of critical inputs is the specialized capital equipment required by semiconductor manufacturing fabs. Three California-based companies— Applied Materials, Lam Research, and KLA-Tencor—are estimated to hold more than 40 percent of global market share.³⁰ ASML (the Netherlands) and Tokyo Electron (Japan) together account for another third of the market. Industry analysts report that even these figures may understate the degree of concentration, where four sets of equipment each have one dominant supplier with more than 50 percent of global market share. The canonical example has been lithography equipment, which reportedly cost a fab more than \$120 million, and which ASML supplied 75 percent of the global market. Concentration is only slightly lower among suppliers of specialty equipment for chemical vapor deposition, etch and clean, and process control.³¹

Specialty chemicals and materials form the third set of inputs. Fabs need to combine them with capital equipment to manufacture wafers.³² Photolithography equipment, for example, uses *photoresists*, and etch equipment relies on *hydrogen fluoride*. Outside of trade statistics, little is known about the nature of firm competition in this part of the value chain. Japanese chemical companies—such as Tokyo Ohka Kogyo, JSR, and Shin-Etsu Chemical—are reportedly important suppliers, as are companies in the United States (Dow Chemical and DuPont), China, Taiwan, and South Korea.

The last part of the supply chain occurs after a wafer is produced at a foundry or IDM. It involves back-end assembly, testing, and packaging of the wafer into the semiconductor—the first part of the supply chain to have been carved off from manufacturing in the 1960s.³³ Most firms in this segment, referred to as OSAT (outsourced assembly and test), are located in Asia. They include ASE (Taiwan), JCET (China), and UTAC (Singapore). The US company Amkor is the

Four additional elements of the semiconductor supply chain became critical to modern policy developments.

²⁹ See Varas et al. (2020, 6). Although Siemens acquired Mentor Graphics in 2017, Mentor continues to list its headquarters as Oregon. The EDA industry association is the Electronic System Design Alliance. One additional element not represented here is "core IP," the basic blueprints for semiconductors. ARM dominates this market segment, although US firms are estimated to have 52 percent of the global market (Varas and Varadarajan 2020, Exhibit 5). ARM is a UK-based firm acquired in 2016 by SoftBank (Japan) that Nvidia (United States) was acquiring in late 2020, subject to regulatory approvals. See Asa Fitch and Stu Wu, "What Are Nvidia and Arm? And Why Are They Combining?" Wall Street Journal, September 13, 2020.

³⁰ Thomas Alsop, "Semiconductor Equipment Manufacturers' Market Share Worldwide 1Q'17 to 2018," *Statista*, March 2, 2020.

³¹ In addition to ASML (lithography), other pieces of specialty equipment are dominated by Applied Materials (deposition), Lam Research (etch), and KLA-Tencor (process control). See Joshua Hall, "Overview of the Semiconductor Capital Equipment Industry," Seeking Alpha, January 15, 2019 and VerWey (2019c).

³² See Goodman, Kim, and VerWey (2019).

³³ Back-end chip production involves some capital equipment used to test the wafers, cut them into chips, and package them.

second-largest globally by revenue. It has plants in China, Japan, South Korea, Malaysia, the Philippines, and Taiwan.³⁴ This segment brings in only about 6 percent of global industry revenue.³⁵

A combination of economic, policy, and technological developments since the 1980s fundamentally shifted the industry away from vertically integrated "captive" firms, beyond consolidation around the IDMs, and toward considerable take-up of the fabless-foundry model. With costs for new cutting-edge fabs increasing to more than \$10 billion, manufactures could offset capital expenditures by working with multiple, fabless design firms. Firm entry into semiconductor design was also enabled by the availability of venture capital, as well as an emerging policy environment that was more supportive of intellectual property protection following implementation of the TRIPS agreement.³⁶ The general reduction in trade barriers, policies encouraging FDI, and differences in skill intensity across the supply chain allowed comparative advantage to also play a role in how the industry fragmented across borders.

This economic reorganization was accompanied by an important political reorganization of the industry.³⁷ By 2020, the SIA included not only IDMs like Intel and Micron but also the new fabless semiconductor design firms (firms such as Broadcom, Qualcomm, and Nvidia). Accommodating common interests of key input suppliers, SIA also garnered support from Amkor, Applied Materials, ASML, Cadence, Synopsys, KLA-Tencent, and Lam Research. SIA even allowed international members to play a role—including TSMC, Samsung, SK Hynix, Infineon, and MediaTek—companies with a significant presence in the United States but domiciled elsewhere. Notably absent from SIA membership were firms headquartered in China.

SEMICONDUCTORS AT THE HEART AND PERIPHERY OF THE US-CHINA TRADE WAR

The economic and political reorganization of the industry led to two major changes starting in 2017. First, policymakers looked beyond tariffs and subsidies to some completely new instruments. Second, policies were often adopted against the explicit wishes of the industry. This section considers four classes of policies, summarized in table 3.

US Tariffs and China's Unfair Trade Practices

In 2017, the US government self-initiated an investigation into China's unfair trade practices under Section 301, the same law that ultimately led to the 1986 US-Japan Semiconductor Trade Agreement. Although the 2017 case investigated Chinese industries in addition to semiconductors, it highlighted policy concerns of relevance for the sector.

This economic reorganization was accompanied by an important political reorganization of the industry.

³⁴ Trendforce, "Packaging and Testing Industry Grows in 1Q20 Despite Seasonality, with Daunting Challenges ahead in 2H20," May 14, 2020.

³⁵ Estimate for 2015 are from SIA (2016). Such a low value added part of the process—which is often offshored—helps explain why 2019 global trade flows in semiconductors were so much higher (\$687 billion, see figure 3) than global sales (\$412 billion, see SIA 2020).

³⁶ Thurk (2020) provides a model exploring the role of many of these features of the semiconductor industry.

³⁷ SIA Members, https://www.semiconductors.org/about/members/, accessed on November 28, 2020.

Table 3 **Key policy actions involving semiconductors, 2014–2020**

2014	China releases Guidelines to Promote National Integrated Circuit Industry (National IC Plan).				
2015	China releases <i>Made in China 2025</i> .				
2015	Information Technology Agreement II, concluded by over 50 WTO members				
2016-18	US Department of Commerce sanctions ZTE by adding it to the Entity List in March 2016. In March 2017, ZTE agrees to settlement for failing to abide by US sanctions prohibiting sales to Iran and North Korea. In March 2018, US government enacts denial order against ZTE resulting in export controls for ZTE's violation of March 2017 agreement. In May 2018, during trade war negotiations, President Trump overrules Commerc Department, instructs it to remove the denial order and settle with ZTE. New settlement goes into effect in July.				
2017	United States initiates Section 301 investigation into China's unfair trade practices.				
2018	United States releases Section 301 reports on China's unfair trade practices, imposes tariffs on imports of semiconductors from China. China imposes retaliatory tariffs but avoids integrated circuits and manufacturing equipment.				
2018	Micron files lawsuit in California alleging that Fujian Jinhua Integrated Circuit Co. (China) and partner UMC (Taiwan) stole its trade secrets at its Taiwan plant. Fujian and UMC later accuse Micron in China of violating their patents.				
2018	United States issues executive order blocking Broadcom (Singapore) acquisition of Qualcomm (United States) under the Committee on Foreign Investment in the United States (CFIUS).				
2018	China fails to approve Qualcomm (United States) takeover of NXP (Netherlands).				
2019	US Department of Justice indicts Huawei for financial fraud, money laundering, conspiracy to defraud the United States, obstruction of justice, and sanctions violations.				
2019	US Department of Commerce adds Huawei, HiSilicon, and affiliates to Entity List.				
2019	Japan imposes export restrictions on chemical materials used for semiconductor production destined for South Korea. South Korea files formal WTO dispute.				
2020	US-China Phase One agreement goes into effect in February.				
2020	US Department of Commerce implements foreign direct product rule to restrict access by Huawei, HiSilicon and affiliates on the Entity List to foreign manufactures using US electronic design automation (EDA) tools and semiconductor manufacturing equipment.				
2020	TSMC announces plans to build semiconductor fabrication facility in Arizona, subject to receipt of subsidies from US state and federal governments.				
2020	US Senate and House of Representatives pass National Defense Authorization Act (NDAA), which includes amendments granting federal support for US semiconductor industry.				
2020	Department of Commerce announces SMIC would be added to Entity List.				

The US Trade Representative issued two reports in 2018 that articulated the main complaints.³⁸ They alleged that, in addition to providing the subsidies described above, China required foreign firms to engage in joint ventures with local companies, which resulted in the forcible or below-market transfer of technology from US intellectual property-holders as a quid pro quo for access to the Chinese market. Other allegations included state-sponsored industrial espionage and theft of intellectual property.

As a result of the investigation, in 2018, the United States imposed 25 percent tariffs on semiconductor imports from China. Semiconductors were included in the first of many rounds of new US tariffs that by September 2019 covered more than \$350 billion of imports from China. China retaliated by imposing tariffs of nearly \$100 billion on US exports in 2018 and 2019, though it deliberately refrained from targeting integrated circuits or semiconductor manufacturing equipment.³⁹

Although the US semiconductor industry shared concerns about Chinese policies, it came out strongly against the US tariff actions.⁴⁰ This response was distinct from earlier periods, when US trade restrictions on semiconductor imports from Japan, South Korea, and Taiwan emerged from direct requests by US firms.

In February 2020, the United States and China implemented the Phase One agreement. The deal was seen as a temporary truce, as it did not remove either side's newly imposed tariffs, covering \$450 billion of bilateral trade. It did, however, include one element reminiscent of the 1986 US-Japan agreement. China committed to purchase an additional \$200 billion of US goods and services over 2020 and 2021, and semiconductors as well as semiconductor manufacturing equipment were included on the list of products covered by the deal. Exact numeric targets for the sector were not made public, but China's purchases of those products through October 2020 were higher, in relative terms, than for all other products covered by the agreement (figure 6). This more likely reflects the separate policy developments described in the next subsection, however, rather than any particular compliance with the Phase One agreement.

US Export Controls on the Semiconductor Industry

The United States applied an increasingly expansive series of export controls on the semiconductor industry supply chain beginning in 2019. The initial policy was based on national security concerns about critical infrastructure. The export controls targeted Huawei, a Chinese national champion with 2019 global revenues about as large as Microsoft's.⁴¹ Although the developments represented a major escalation, US government problems with Huawei date back to at least the mid-2000s.⁴²

Huawei had become a top global supplier of two different sets of products by 2019, both important sources of demand for semiconductors created by US companies.⁴³ Huawei was a major smartphone supplier, with 20 percent of the

Although
the US
semiconductor
industry
shared
concerns
about Chinese
policies, it
came out
strongly
against the
US tariff
actions.

³⁹ China did impose retaliatory tariffs on discrete semiconductors (HS code 8541), which made up only 10 percent of total US semiconductor exports to China in 2017.

⁴⁰ See, for example, "SIA Statement on Trump Administration Tariff Announcement," June 15, 2018.

⁴¹ This section borrows heavily from Bown (2020a). The United States imposed export control actions on ZTE, another Chinese equipment maker, for evasion of sanctions on North Korea and Iran; they were settled in 2018 (see table 3).

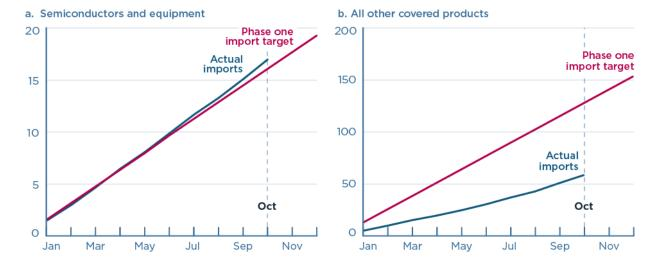
⁴² For a recent US government perspective on the risks posed by Huawei, see Ford (2020). For earlier concerns, see Steven R. Weisman, "Sale of 3Com to Huawei Is Derailed by US Security Concerns," New York Times, February 21, 2008, and House Intelligence Committee, Investigative Report on the US National Security Issues Posed by Chinese Telecommunications Companies Huawei and ZTE, October 8, 2012.

⁴³ According to Huawei's 2019 Annual Report, 35 percent of its revenue derived from its information and communications technology (ICT) "carrier business" and 54 percent derived from its "consumer business," highlighted by 240 million smartphones shipped in 2019.

Figure 6

China's 2020 purchases of semiconductors and equipment outperformed other goods covered in the phase one agreement

China's imports covered by the phase one agreement by product, billions USD (through October 2020)





Note: Constructing an estimated target for the semiconductor industry (Harmonized System Codes 8541, 8542, and 8486) and prorating the 2020 year-end target to a monthly basis is for illustrative purposes only. Nothing in the text of the agreement indicates China must meet anything other than the year-end targets. Estimated targets In panel a and b apportioned based on the share of each in total US exports to China in 2017 of goods covered by the purchase commitments.

Sources:

Constructed by the author from Chinese import data from International Trade Centre (Trademap) for 2017 and Chinese customs for 2020, and product categories set out in Annex 6.1 of Economic and Trade Agreement between the United States of America and People's Republic of China. See also Chad P. Bown. 2020. US-China phase one tracker: China's purchases of US goods (as of October 2020). PIIE Chart, November 25.

global market.⁴⁴ Huawei's other main business was providing telecommunications infrastructure equipment, including for many countries' 5G networks. This infrastructure was critical to enable remote surgery, autonomous vehicles, and the Internet of Things. In 2019, the global 5G base station market was dominated by Huawei (27.5 percent), Ericsson (30.0 percent, Sweden), Nokia (24.5 percent, Finland), and Samsung (6.5 percent).⁴⁵ That there was no US national champion that could be promoted—through production subsidies or "Buy American" provisions, for example—limited US policy options.

Governments had at least two concerns with Huawei's equipment.⁴⁶ One was that China's national security law could compel the company to collect

⁴⁴ S. O'Dea, "Smartphone Market Share Worldwide by Vendor 2009-2020," *Statista*, August 20, 2020.

⁴⁵ Kelly Hsieh, "Competition in Mobile Base Station Market to Intensify as Global 5G Development Enters Upswing, Says TrendForce," *Trendforce*, August 3, 2020.

⁴⁶ Separate policy concerns, including those voiced by the European Commission, relate to Huawei receiving unfair subsidies from the Chinese government. See Shawn Donnan and Christian Oliver, "EU Commissioner Attacks China's Telecoms Subsidies," *Financial Times*, March 27, 2014.

and turn over to the Chinese government foreign data—personal, corporate, government, or military information, for example—that would flow over Huawei's network equipment. (In one widely cited example, Huawei equipment was alleged to facilitate spying by the Chinese government on the African Union headquarters in Ethiopia.⁴⁷)

A second was that the performance and reliability of Huawei's low-cost equipment posed a separate worry about network vulnerabilities to independent hackers. A 2019 report to the UK government stated that "Huawei's development and support processes are not currently conducive to long-term security risk management and, at present, the Oversight Board has seen nothing to give confidence in Huawei's capacity to fix this" (HCSEC Oversight Board 2019). In response, governments in the United States, the United Kingdom, Australia, France, and Sweden subsequently decided against procuring Huawei equipment for their countries' 5G networks.

In a separate set of events, in January 2019, the US Department of Justice indicted Huawei for stealing US technology, laundering money, and helping Iran avoid sanctions involving the proliferation of weapons of mass destruction. Huawei denied the allegations,⁴⁸ but the indictment provided the legal hook for the US government's subsequent resort to export controls.

The 2019 controls targeted semiconductors and software

The United States announced its first export controls in May and August 2019, when the Department of Commerce added Huawei and its affiliates to the Entity List. Under US law, the Entity List is the official catalogue of foreign companies for which it is illegal for Americans to provide a good or service without a government-designated license. ⁴⁹ Cutting off US-made inputs—of semiconductors to Huawei directly, of EDA tools to Huawei's subsidiary chip designer HiSilicon to shut off access indirectly—was an attempt to cripple Huawei's production of 5G equipment. In theory, doing so would leave the market to companies like Ericsson, Nokia, and Samsung, which did not pose a national security threat.

Two problems arose with the initial US export controls. They were potentially both too broad and too narrow, creating new problems while overlooking others.

The first problem was economic. By restricting sales of US semiconductors that do not threaten US national security, the export controls were potentially too broad. Huawei was a multiproduct company. If the concern derived only from its base stations, cutting off US semiconductors intended for its smartphones could be excessively costly to the US industry.

Ultimately more important to US policymakers was the second problem: the fact that its export controls were ineffective at protecting national security. The 2019 controls did not stop Huawei from buying the chips that fabless companies designed for TSMC to manufacture in Taiwan, and Huawei would not lose access to sales from companies like Samsung in South Korea. Indeed, the

Two problems arose with the initial US export controls.

⁴⁷ John Aglionby, Emily Feng, and Yuan Yang, "African Union Accuses China of Hacking Headquarters," *Financial Times*, January 29, 2018.

⁴⁸ On January 28, 2019, Huawei stated: "We deny that we or our subsidiaries or affiliates have committed any of the asserted violations of US law set forth in each of the indictments."

⁴⁹ For details on the Entity List and legal developments on US export controls, see Bown (2020b) and Whang (2019).

Figure 7

Taiwan and South Korea were China's top foreign sources of semiconductors

Percent of China's total semiconductor imports by source, 2020 (through October)





Note: Semiconductors are defined as Harmonized System Codes 8541 and 8542. Total may not sum to 100 due to rounding.

Sources: Constructed by the author from Chinese import data from Chinese customs for 2020.

SIA issued a report in July 2020 explaining to US policymakers that most of the semiconductors Huawei needed to make base stations were widely available from manufacturers outside of the United States.⁵⁰

Caught in the crosshairs of US national security policy, the industry expressed public concern with the new export controls.⁵¹ More than 20 percent of the US semiconductor industry's annual revenues derived from sales to Huawei and other Chinese companies (Varas and Varadarajan 2020). US exporters did not have market power, however, as their sales made up just 5 percent of China's semiconductor imports; China bought much more from Taiwan and South Korea (figure 7).

The 2020 controls targeted semiconductor manufacturing equipment

The United States imposed additional rounds of export controls beginning in May 2020 once it recognized that the 2019 restrictions were ineffective even at protecting national security. The new export controls were designed to coerce companies in foreign countries to also stop selling semiconductors to Huawei. To do so, the United States expanded the jurisdictional reach of its export controls through the foreign direct product rule (FDPR). Through the FDPR,


⁵⁰ The report concluded that "substitutes for US components exist for nearly every semiconductor product family required to build a complete RAN infrastructure. In fact, our analysis indicates that of the more than 50 critical semiconductor elements necessary to design, manufacture, and sell a competitive 5G RAN network, only 3 components could face supply constraints outside the United States in the event of an export restriction. For each of those three components, we have further concluded that alternatives are currently being deployed or under active development, especially within China by Huawei's semiconductor design arm, HiSilicon" (SIA 2020b).

⁵¹ See, for example, SIA Statement on the Scope of the Addition of Huawei to the Commerce Department's Entity List, June 21, 2019.

Figure 8

American companies faced some global competition in semiconductor manufacturing equipment

World trade in semiconductor manufacturing equipment by exporter, 2019





Note: Semiconductor manufacturing equipment is defined as Harmonized System Code 8486.

Sources: Constructed by the author with world trade data from International Trade Centre (Trademap) for 2019.

the Department of Commerce would limit access of foreign chipmakers to the manufacturing equipment provided by US companies operating in a different part of the semiconductor supply chain (see figure 5).

The policy approach was to present foreign manufactures like TSMC and Samsung with a choice. To access US-made tools used to fabricate semiconductors, they would need to agree to no longer sell to Huawei. If they wanted to keep Huawei as a customer, they would have to find other manufacturing equipment. The bet was that foreign chipmakers would continue to buy the US tools.

Like US semiconductor companies earlier, US equipment makers such as Applied Materials, Lam Research, and KLA worried that foreign-made substitutes could emerge that would not be subject to controls. Figure 8 highlights the possibility by illustrating world trade in semiconductor equipment.

By the summer of 2020, the toolmakers' industry association (SEMI) noted that the May 2020 export controls alone had "already resulted in \$17 million lost sales of US-origin items to firms unrelated to Huawei." As the US administration began implementing even more controls in August 2020, SEMI predicted that the "restrictions will also fuel a perception that the supply of US technology is unreliable and lead non-US customers to call for the design-out of U.S. technology." ⁵²

The August 2020 export controls may not have been the last involving the semiconductor industry. In September, media reports emerged that SMIC, the Chinese foundry, could be shut off from buying US-made equipment,

⁵² Semiconductor Manufacturing Industry Association "SEMI Statement on New US Export Control Regulations," Press Release, August 24, 2020. The SIA also came out against the action (see "SIA Statement on Export Control Rule Changes," August 17, 2020).

semiconductor designs, and software by also being added to the Entity List.⁵³ The Trump administration confirmed these reports in December by announcing it was placing SMIC on the Entity List. China's apparent approach to the looming export controls was to stockpile imports of semiconductors and equipment in 2020 (see figure 6).

Effect of Investment Restrictions and Antitrust Actions on the Organization of Firms

An additional concern described in the US government's Section 301 reports of 2018 involved China's state-sponsored acquisition of foreign technology companies. The Committee on Foreign Investment in the United States (CFIUS)—an interagency committee of the US government—has the legal authority to prevent foreign entities that pose a threat to national security from buying American companies. Just the threat of a CFIUS intervention can dampen potential attempts to negotiate mergers or acquisitions. Potential Chinese acquisitions of companies in the semiconductor industry have been subject to CFIUS review, or the threat thereof, since long before the recent escalation of US-China tensions.⁵⁴ In 2018, the Foreign Investment Risk Review Modernization Act (FIRRMA) strengthened CFIUS's legal authorities.

At times, Chinese antitrust authorities have also refused to allow foreign semiconductor firms to reorganize through mergers or acquisitions. In 2018, for example, China refused to approve Qualcomm's potential acquisition of NXP, a semiconductor firm domiciled in the Netherlands. (Both also had operations in China.) The move followed shortly after the United States refused to greenlight the acquisition of Qualcomm by Broadcom, then domiciled in Singapore, on the grounds of national security.

Japan's Export Controls on Semiconductor Chemicals Destined for South Korea

In a dispute unrelated to the US-China tensions, in July 2019 the Japanese government announced potential new export controls on inputs critical to semiconductor manufacturers in South Korea. The policy action was tied to escalation of long-running foreign policy concerns between Japan and South Korea involving atrocities committed during World War II.⁵⁵

The 2019 announcement involved potential restrictions on exports of hydrogen fluoride, fluorinated polyimides, and photoresist—chemical inputs essential to South Korea's semiconductor manufacturing industry (see again figure 5). The Korean International Trade Administration estimated that Korean imports from Japan of these products accounted for 12.6 percent of South Korea's global imports and that Japan supplied more than 90 percent of South Korea's imports of two of the three products.

An additional concern described in the US government's Section 301 reports of 2018 involved China's statesponsored acquisition of foreign technology companies.

⁵³ Dan Strumpf, "US Weighs Export Controls on China's Top Chip Maker," *Wall Street Journal*, September 6, 2020.

⁵⁴ Eva Dou and Don Clark, "China's Micron Bid Faces Great Wall of Scrutiny. Tsinghua UniGroup's \$23 Billion Bid for Micron Follows a Tumble in the US Firm's Share Price," *Wall Street Journal*, July 14, 2015.

⁵⁵ See Jennifer Lind, "The Japan-South Korea Dispute Isn't Just about the Past," Washington Post, August 30, 2019. For Japanese government policy actions and analysis of affected products, see Goodman, Kim, and VerWey (2019).

Although Japan did not ultimately curtail the Korean industry's access to the chemicals, the heavy reliance of Samsung and SK Hynix on seemingly innocuous imported inputs identified at least a short-term vulnerability to an industry representing nearly 20 percent of Korea's total exports. The Korean government immediately filed a formal WTO dispute against Japan, and it faced calls for domestic subsidies to reduce reliance on Japanese suppliers. By 2020, SK Materials—a firm in the same *chaebol* as SK Hynix—was reportedly producing etching gas and would soon start manufacturing photoresist.⁵⁶

IMPLICATIONS AND REMAINING QUESTIONS

After a lengthy period out of the spotlight, the semiconductor industry found itself deeply involved in the US-China trade and technology conflict. Recent developments differed dramatically from events in the 1980s, however. This time, the US industry found itself fighting against trade policy intervention, in part because of its global integration. With significant value-added embodied in foreign-manufactured semiconductors—arising through software, design, and capital equipment in addition to more traditional FDI—the US industry had shifted from seeking import protection to wanting open markets. This result is consistent with broader evidence on one channel through which globalization has affected the determinants of trade policy (Blanchard, Bown, and Johnson 2017).

The US industry did not support the return to the 1980s-style tariffs imposed in 2018 under Section 301, even though it was concerned with Chinese policies. By the end of 2020, there was little evidence that the Phase One agreement had addressed concerns about China's efforts to forcibly transfer US technology, subsidize its industry, and breach foreign intellectual property rights. The agreement's purchase commitments were also at odds with the US administration's own national security policy. One part of the US administration had demanded that China buy additional US exports of semiconductors and equipment while another part imposed limits on sales of those same products to the major firms in China that might naturally purchase them. As a policy matter, this contradiction seemed unsustainable.

The US government may have also changed its broader position on industrial subsidies as a result of prioritizing national security over economic objectives. With the potential for sharply lower semiconductor industry revenues because of new limits on sales to China, the National Defense Authorization Act of 2020 introduced federal subsidies for semiconductors. The legislation, which has not yet been finalized, signaled at least two potential shifts. The federal government was looking to establish a program to fund foundational R&D spending of use to the entire industry, in the spirit of the 1987 SEMATECH. Allied countries could potentially participate in the program, provided that they, too, were willing to control industry exports to China.⁵⁷ The government also considered providing funding for the construction of new manufacturing facilities, such as support for TSMC's plans for a new fab in Arizona (see table 3).

This time, the US industry found itself fighting against trade policy intervention, in part because of its global integration.

⁵⁶ Yonhap News Agency, "SK Materials Begins Mass Production of Etching Gas," June 17, 2020.

⁵⁷ Brett Fortnam, "Congress Backs Multilateral Semiconductor Fund, Incentives for US makers," *Inside US Trade*, December 4, 2020.

In the short run, the question was the impact of the US policy on Huawei. In November 2020, the company announced attempts to sell off some of its smartphone business, an implicit acknowledgment that the US policy limits on semiconductors had had some effectiveness.⁵⁸ What other changes would the company make? Would Huawei survive?

More broadly, the new US export control policy raised a host of additional questions. Suppose that the purpose of the new policy was to address a legitimate need to safeguard critical infrastructure. Was this the minimum policy required to achieve such an objective? Was it necessary to cripple Huawei because its smartphone business could be used to underwrite losses in its telecommunications infrastructure business? Or were there less costly ways—including to US semiconductor-supplying companies—to achieve the national security objective?

How possible was it for foreign semiconductor manufacturers—in Taiwan, South Korea, or China—to eventually "design out" US manufacturing equipment and EDA software? US companies became fearful that foreign customers would develop alternative suppliers once policymakers started weaponizing their sales to tackle concerns with Huawei. (In response to Japan's export controls on chemicals, for example, South Korea seemed to adopt this strategy.) Over what time horizon might substitute suppliers be found, and at what cost?

Would a more rational US strategy have been to keep China "dependent" on American semiconductors? Suppose US firms had been permitted to sell all except the most sophisticated chips, but the US government maintained its restrictions on sales to China of semiconductor manufacturing equipment and EDA software. US semiconductor firms at least could have maintained the revenue and profits to continue to finance their own R&D without the need for federal subsidies. Without the foreign inputs, Chinese manufacturers would have been unable to upgrade to the smaller and faster chips at the technological frontier that many using industries demand. In the face of ongoing geopolitical conflict, would such an alternative strategy have been sustainable?

More broadly, the new US export control policy raised a host of additional questions.

⁵⁸ Dan Strumpf, "Huawei Sells Off Honor Phone Business as US Sanctions Bite," *Wall Street Journal*, November 17, 2020.

REFERENCES

- BACI. 2020. BACI: International Trade Database at the Product-Level. Paris, CEPII.
- Baldwin, Richard E., and Paul Krugman. 1997. Market Access and International Competition:

 A Simulation Study of 16K Random Access Memories. In *Empirical Methods for International Trade*, ed. Robert Feenstra. Cambridge, MA: MIT Press.
- Bergsten, C. Fred, and Marcus Noland. 1993. *Reconcilable Differences? United States–Japan Economic Conflict*. Washington: Institute for International Economics.
- Blanchard, Emily J., Chad P. Bown, and Robert C. Johnson. 2017. *Global Value Chains and Trade Policy*. NBER Working Paper 21833, revised. Cambridge, MA: National Bureau of Economic Research.
- Bown, Chad P. 2020a. *How Trump's Export Curbs on Semiconductors and Equipment Hurt the US Technology Sector.* Peterson Institute for International Economics Trade and Investment Policy Watch, September 28.
- ——. 2020b. Export Controls: America's Other National Security Threat. Duke Journal of Comparative and International Law 30, no. 2: 283–308.
- Bown, Chad P., and Jennifer A. Hillman. 2019. WTO'ing a Resolution to the China Subsidy Problem. *Journal of International Economic Law* 22, no. 4: 557–78.
- Brander, James, and Barbara Spencer. 1985. Export Subsidies and International Market Share Rivalry. *Journal of International Economics* 18, no. 1-2: 83-100.
- Branstetter, Lee G., and Mariko Sakakibara. 2002. When Do Research Consortia Work Well and Why? Evidence from Japanese Panel Data. *American Economic Review* 92, no. 1: 143–59.
- Brown, Clair, and Greg Linden. 2009. *Chips and Change: How Crisis Reshapes the Semiconductor Industry*. Cambridge, MA: MIT Press.
- Chang, Pao-Long, and Chien-Tzu Tsai. 2000. Evolution of Technology Development Strategies for Taiwan's Semiconductor Industry: Formation of Research Consortia. *Industry and Innovation* 7, no. 2: 185–97.
- Dick, Andrew R. 1991. Learning by Doing and Dumping in the Semiconductor Industry. *Journal of Law and Economics* 34, no. 1: 133–59.
- Ezell, Stephen. 2020. An Allied Approach to Semiconductor Leadership. Information Technology & Innovation Foundation, September, Information Technology & Innovation Foundation (ITIF).
- Flamm, Kenneth. 1993. Semiconductor Dependency and Strategic Trade Policy. *Brookings Papers on Economic Activity. Microeconomics*: 249–333.
- Ford, Christopher A. 2020. *US National Security Export Controls and Huawei: The Strategic Context in Three Framings*. Bureau of International Security and Nonproliferation, Arms Control and International Security Paper 8, May 22. Washington: US Department of State.
- Fuller, Douglas B. 2016. Paper Tigers, Hidden Dragons: Firms and the Political Economy of China's Technological Development. Oxford: Oxford University Press.
- Goodman, Samuel M., Dan Kim, and John VerWey. 2019. *The South Korea-Japan Trade Dispute in Context: Semiconductor Manufacturing, Chemicals, and Concentrated Supply Chains*. Working Paper ID-062. Washington: US International Trade Commission Office of Industries.
- Gruber, Harald. 1996. Trade Policy and Learning by Doing: The Case of Semiconductors. *Research Policy* 25, no. 5: 723–39.
- HCSEC (Huawei Cyber Security Evaluation Centre) Oversight Board. 2019. *Annual Report:* A Report to the National Security Adviser of the United Kingdom, March.

- Irwin, Douglas A. 1996. Trade Policies and the Semiconductor Industry. In *The Political Economy of American Trade Policy*, ed. Anne O. Krueger, 11–72. Chicago: University of Chicago Press.
- Irwin, Douglas A,. and Pete Klenow. 1994. Learning-by-Doing Spillovers in the Semiconductor Industry. *Journal of Political Economy* 102, no. 6: 1200–27.
- ——. 1996. High-Tech R&D Subsidies: Estimating the Effects of SEMATECH. *Journal of International Economics* 40, no. 3-4: 323-44.
- Keller, Devi, Jimmy Goodrich, and Zhi Su. 2020. The US Should Be Concerned with its Declining Share of Chip Manufacturing, Not the Tiny Fraction of US Chips Made in China. SIA Blog, July 10, Semiconductor Industry Association.
- Kim, S. Ran. 1998. The Korean System of Innovation and the Semiconductor Industry: A Governance Perspective. *Industrial and Corporate Change* 7, no. 2: 275–309.
- Manyin, Mark E., Stephen Cooney, and Jeanne J. Grimmett. 2003. The Semiconductor Industry and South Korea's Hynix Corporation. Report RL31238, May 27. Washington: Congressional Research Service.
- OECD (Organisation for Economic Co-operation and development). 2019. *Measuring Distortions in International Markets: The Semiconductor Value Chain*. OECD Trade Policy Paper 234. Paris: OECD Publishing.
- Okimoto, Daniel I. 1987. Outsider Trading: Coping with Japanese Industrial Organization. *Journal of Japanese Studies* 13 (Summer): 383-414.
- Ossa, Ralph. 2011. A "New Trade" Theory of GATT/WTO Negotiations. *Journal of Political Economy* 119, no. 1: 122–52.
- PwC. 2017. China's Impact on the Semiconductor Industry: 2016 Update. January.
- SIA (Semiconductor Industry Association). 2016. *Beyond Borders: The Global Semiconductor Value Chain*, May.
- ---. 2020a. 2020 Factbook.
- ---. 2020b. 2020 State of the US Semiconductor Industry. June 18.
- ---. 2020c. 5G Wireless Infrastructure Semiconductor Analysis, July 1.
- Thurk, Jeff. 2020. Outsourcing, Firm Innovation, and Industry Dynamics in the Production of Semiconductors. Department of Economics, University of Notre Dame, Notre Dame, IN.
- Tyson, Laura D'Andrea. 1992. Who's Bashing Whom?: Trade Conflict in High Technology Industries. Washington: Institute for International Economics.
- US Department of Justice. 2005. Samsung Agrees to Plead Guilty and to Pay \$300 Million Criminal Fine For Role in Price Fixing Conspiracy. Press release, October 13. Washington, DC.
- USTR (US Trade Representative). 2018a. Findings of the Investigation into China's Acts, Policies, and Practices Related to Technology Transfer, Intellectual Property, and Innovation Under Section 301 of the Trade Act of 1974, March 22. Washington, DC.
- ——. 2018b. Update Concerning China's Acts, Policies and Practices Related to Technology Transfer, Intellectual Property, and Innovation, November 20. Washington, DC.
- Varas, Antonio, and Raj Varadarajan. 2020. How Restrictions to Trade with China Could End US Leadership in Semiconductors. Boston Consulting Group and Semiconductor Industry Association.
- Varas, Antonio, Raj Varadarajan, Jimmy Goodrich, and Falan Yinug. 2020. *Government Incentives and US Competitiveness in Semiconductor Manufacturing*. Boston Consulting Group and Semiconductor Industry Association.

- VerWey, John. 2019a. Chinese Semiconductor Industrial Policy: Past and Present. *Journal of International Commerce and Economics*, July.
- ——. 2019b. Chinese Semiconductor Industrial Policy: Prospects for Future Success. Journal of International Commerce and Economics, August.
- ——. 2019c. The Health and Competitiveness of the U.S. Semiconductor Manufacturing Equipment Industry. Working Paper ID-058. Washington: US International Trade Commission Office of Industries
- Whang, Cindy. 2012. A Comparative Study of the Technology Export Control Regime between the Internationals Export Control Regimes, the United States, and Taiwan. Doctor of Juridical Science (S.J.D.) thesis, University of Wisconsin Law School, Madison, WI.
- ——. 2019. Undermining the Consensus-Building and List-Based Standard in Export Controls: What the United States Export Controls Act Means to the Global Export Control Regime. *Journal of International Economic Law* 22, no. 4: 579-99.
- World Semiconductor Trade Statistics. 2020. Semiconductor Market Forecast Spring 2020. June 9.
- Yoffie, David B. 1993. Foreign Direct Investment in Semiconductors. In *Foreign Direct Investment*, ed. Kenneth A. Froot, 197–230. Chicago: University of Chicago Press.



© 2020 Peterson Institute for International Economics. All rights reserved.

This publication has been subjected to a prepublication peer review intended to ensure analytical quality. The views expressed are those of the author. This publication is part of the overall program of the Peterson Institute for International Economics, as endorsed by its Board of Directors, but it does not necessarily reflect the views of individual members of the Board or of the Institute's staff or management.

The Peterson Institute for International Economics is a private nonpartisan, nonprofit institution for rigorous, intellectually open, and indepth study and discussion of international economic policy. Its purpose is to identify and analyze important issues to make globalization beneficial and sustainable for the people of the United States and the world, and then to develop and communicate practical new approaches for dealing with them. Its work is funded by a highly diverse group of philanthropic foundations, private corporations, and interested individuals, as well as income on its capital fund. About 35 percent of the Institute's resources in its latest fiscal year were provided by contributors from outside the United States.

A list of all financial supporters is posted at https://piie.com/sites/default/files/supporters.pdf.